		2	011	2	2012		013
1	Employment Position (please check only one):						
	Answer Options	Response Percent	Response Count	Response Percent	Response Count	Response Percent	Response Count
	Full-time Staff Part-time Staff Full-time Faculty Part-time Faculty Administration	40.0% 14.0% 32.0% 12.0% 2.0%	20 7 16 6 1	49.1% 9.4% 18.9% 11.3% 11.3%	26 5 10 6 6	52.4% 4.9% 20.7% 15.9% 6.1%	43 4 17 13 5
Standard 1:	8	answered question	n 50		53		82
2	The institution has developed processes by which continuous dialog reinstitutional processes take place.	egarding student l	earning and				
	Answer Options	Response Percent	Response Count	Response Percent	Response Count	Response Percent	Response Count
	Strongly Agree Agree Disagree Strongly Disagree Do Not Know or Not Applicable To Me	23.8% 57.1% 4.8% 9.5% 4.8%	10 24 2 4 2	20.4% 65.3% 6.1% 0.0% 8.2%	10 32 3 0 4	35.2% 47.9% 5.6% 2.8% 8.5%	25 34 4 2 6
		answered question			49	0.070	71
3	I participate in dialog and processes aimed at improving institutional effective and assessment of student learning).	fectiveness (plan	ning, program				
	Answer Options	Response Percent	Response Count	Response Percent	Response Count	Response Percent	Response Count
	Strongly Agree Agree Disagree Strongly Disagree Do Not Know or Not Applicable To Me	24.4% 51.2% 7.3% 7.3% 9.8%	10 21 3 3 4	32.7% 53.1% 8.2% 0.0% 6.1%	16 26 4 0 3	26.4% 45.8% 11.1% 1.4% 15.3%	19 33 8 1 11
	8	answered question	7 41		49		72
4	Clearly stated measurable strategic goals and objectives guide the col regarding planning and allocation of resources as well as curriculum at						
	Answer Options	Response Percent	Response Count	Response Percent	Response Count	Response Percent	Response Count
	Strongly Agree Agree Disagree Strongly Disagree Do Not Know or Not Applicable To Me	21.4% 47.6% 19.0% 7.1% 4.8%	9 20 8 3 2	16.3% 71.4% 4.1% 0.0% 8.2%	8 35 2 0 4	26.8% 47.9% 7.0% 4.2% 14.1%	19 34 5 3 10
		answered questio	n 42		49		71

	2011		2012		2013	
I am familiar with the college mission statement.				·		
Answer Options	Response Percent	Response Count	Response Percent	Response Count	Response Percent	Response Count
Strongly Agree	35.7%	15	51.0%	25	34.7%	25
Agree	64.3%	27	44.9%	22	62.5%	45
Disagree	0.0%	0	4.1%	2	1.4%	1
Strongly Disagree	0.0%	0	0.0%	0	0.0%	0
Do Not Know or Not Applicable To Me	0.0%	0	0.0%	0	1.4%	1
8	nswered question	42		49		72

The educational purposes identified in the mission statement are appropriate to Lassen Community College and its intended students.

Answer Options	Response Percent	Response Count	Response Percent	Response Count	Response Percent	Response Count
Strongly Agree	36.6%	15	51.1%	24	37.5%	27
Agree	58.5%	24	44.7%	21	51.4%	37
Disagree	2.4%	1	2.1%	1	6.9%	5
Strongly Disagree	2.4%	1	0.0%	0	0.0%	0
Do Not Know or Not Applicable To Me	0.0%	0	2.1%	1	4.2%	3
	answered question	n 41		47		72

7 The mission statement is applied during planning and decision-making.

The inician statement is applied during planning and dec	Joion making.					
Answer Options	Response Percent	Response Count	Response Percent	Response Count	Response Percent	Response Count
Strongly Agree	23.8%	10	24.5%	12	21.1%	15
Agree	47.6%	20	51.0%	25	50.7%	36
Disagree	11.9%	5	6.1%	3	12.7%	9
Strongly Disagree	7.1%	3	0.0%	0	0.0%	0
Do Not Know or Not Applicable To Me	9.5%	4	18.4%	9	15.5%	11
	answered question	7 42		49		71

8 The planning process being used works and produces appropriate institutional plans.

<b>7 3 3</b>						
Answer Options	Response Percent	Response Count	Response Percent	Response Count	Response Percent	Response Count
Strongly Agree	16.7%	7	16.7%	8	16.9%	12
Agree	45.2%	19	64.6%	31	49.3%	35
Disagree	19.0%	8	8.3%	4	12.7%	9
Strongly Disagree	7.1%	3	0.0%	0	4.2%	3
Do Not Know or Not Applicable To Me	11.9%	5	10.4%	5	16.9%	12
	answered questio	n 42		48		71

		20	)11	2	012	2	013
9	I received information about institutional planning through a variety of	ways:(please chec	k all that apply)				
	Answer Options	Response Percent	Response Count	Response Percent	Response Count	Response Percent	Response Count
	Committee Minutes E-mail My Constituent Group's Representative Open Forums Other If Other (please specify)	72.5% 90.0% 37.5% 65.0% 7.5%	29 36 15 26 3 4	65.3% 91.8% 38.8% 42.9% 8.2%	32 45 19 21 4 5	60.6% 90.1% 40.8% 19.7% 2.8%	43 64 29 14 2 2
		answered question	40		49		71
10	The Comprehensive Institutional Master Plan is the appropriate vehicle	e for institutional p	anning.				
	Answer Options	Response Percent	Response Count	Response Percent	Response Count	Response Percent	Response Count
	Strongly Agree Agree Disagree Strongly Disagree Do Not Know	19.0% 69.0% 0.0% 4.8% 7.1%	8 29 0 2 3	25.0% 62.5% 0.0% 0.0% 12.5%	12 30 0 0 6	25.7% 57.1% 1.4% 0.0% 15.7%	18 40 1 0 11
		answered question	42		48		70
11	I am familiar with the handbook for institutional planning and budget de	evelopment.					
	Answer Options	Response Percent	Response Count	Response Percent	Response Count	Response Percent	Response Count
	Strongly Agree Agree Disagree Strongly Disagree Do Not Know or Not Applicable To me	19.0% 35.7% 23.8% 2.4% 19.0% answered question	8 15 10 1 8	12.2% 46.9% 28.6% 4.1% 8.2%	6 23 14 2 4 <b>49</b>	9.9% 42.3% 25.4% 2.8% 19.7%	7 30 18 2 14 <b>71</b>
10	I had an opportunity to participate in the budget development process.						
12	Answer Options	Response Percent	Response Count	Response Percent	Response Count	Response Percent	Response Count
	Strongly Agree Agree Disagree Strongly Disagree Do Not Know or Not Applicable To Me	19.0% 23.8% 38.1% 4.8% 14.3%	8 10 16 2 6	8.3% 35.4% 27.1% 6.3% 22.9%	4 17 13 3 11	11.4% 30.0% 22.9% 8.6% 27.1%	8 21 16 6 19
		answered question	42		48		70

		2	011	2012		2	013
13	The institutional planning process is tied to the budget development pr	ocess.					
	Answer Options	Response Percent	Response Count	Response Percent	Response Count	Response Percent	Response Count
	Strongly Agree Agree Disagree Strongly Disagree Do Not Know or Not Applicable To Me	16.7% 45.2% 11.9% 7.1% 19.0%	7 19 5 3 8	12.2% 55.1% 6.1% 0.0% 26.5%	6 27 3 0 13	15.5% 40.8% 7.0% 2.8% 33.8%	11 29 5 2 24
Standard 2:	8	answered questio	n 42		49		71
14	My students are able to get the resources they need in the College librand research projects.	ary to complete c	ourse assignments				
	Answer Options	Response Percent	Response Count	Response Percent	Response Count	Response Percent	Response Count
	Strongly Agree Agree Disagree Strongly Disagree Do Not Know or Not Applicable To Me	4.9% 43.9% 7.3% 0.0% 43.9%	2 18 3 0 18	6.1% 49.0% 10.2% 0.0% 34.7%	3 24 5 0 17	14.3% 28.6% 7.1% 1.4% 48.6%	10 20 5 1 34
		answered questio	n 41		49		70
15	My students are able to access the Learning Center when they need to	Э.					
	Answer Options	Response Percent	Response Count	Response Percent	Response Count	Response Percent	Response Count
	Strongly Agree Agree Disagree Strongly Disagree Do Not Know or Not Applicable To Me	7.3% 53.7% 7.3% 0.0% 31.7%	3 22 3 0 13	22.4% 46.9% 6.1% 0.0% 24.5%	11 23 3 0 12	18.3% 33.8% 11.3% 1.4% 35.2%	13 24 8 1 25
		answered question	n 41		49		71
16	Faculty are effectively involved in the selection of library materials.						
	Answer Options	Response Percent	Response Count	Response Percent	Response Count	Response Percent	Response Count
	Strongly Agree Agree Disagree Strongly Disagree Do Not Know or Not Applicable To Me	4.9% 14.6% 14.6% 2.4% 63.4%	2 6 6 1 26	10.2% 46.9% 6.1% 0.0% 36.7%	5 23 3 0 18	14.5% 31.9% 7.2% 2.9% 43.5%	10 22 5 2 30
		answered questio	n 41		49		69

		2011		2012		2013	
,	The quality of the library materials is adequate to meet my needs.						
	Answer Options	Response Percent	Response Count	Response Percent	Response Count	Response Percent	Response Count
	Strongly Agree	4.9%	2	8.2%	4	8.6%	6
	Agree	29.3%	12	44.9%	22	38.6%	27
	Disagree	9.8%	4	8.2%	4	5.7%	4
	Strongly Disagree	2.4%	1	2.0%	1	2.9%	2
	Do Not Know or Not Applicable To Me	53.7%	22	36.7%	18	44.3%	31
		answered question	41		49		70

### 18 I refer students to:

Answer Options	Response Percent	Response Count	Response Percent	Response Count	Response Percent	Response Count
Counseling	76.9%	30	87.8%	43	78.6%	55
Transfer Center	51.3%	20	44.9%	22	48.6%	34
Financial Aid	71.8%	28	77.6%	38	72.9%	51
EOP&S (Extended Opportunity Programs & Services)/Care	53.8%	21	57.1%	28	52.9%	37
DSPS	48.7%	19	42.9%	21	42.9%	30
CalWorks	30.8%	12	32.7%	16	24.3%	17
Learning Center	71.8%	28	79.6%	39	65.7%	46
Library	48.7%	19	57.1%	28	60.0%	42
None of the above	5.1%	2	4.1%	2	5.7%	4
	answered question	39		49		70

### Standard 3:

17

The institution provides adequate physical space for my needs (i.e. classroom, shop, office)

	•					
Answer Options	Response Percent	Response Count	Response Percent	Response Count	Response Percent	Response Count
Strongly Agree	20.0%	8	27.1%	13	31.4%	22
Agree	42.5%	17	47.9%	23	47.1%	33
Disagree	17.5%	7	16.7%	8	5.7%	4
Strongly Disagree	12.5%	5	8.3%	4	11.4%	8
Do Not Know or Not Applicable To Me	7.5%	3	0.0%	0	4.3%	3
	answered question	40		48		70

		20	)11	2	012	2	013
20	The institution provides adequate equipment, furniture, materials, etc.	for my needs.					
	Answer Options	Response Percent	Response Count	Response Percent	Response Count	Response Percent	Response Count
	Strongly Agree Agree Disagree Strongly Disagree Do Not Know or Not Applicable To Me	13.2% 34.2% 28.9% 18.4% 5.3% answered question	5 13 11 7 2 38	22.9% 50.0% 16.7% 8.3% 2.1%	11 24 8 4 1	21.7% 46.4% 18.8% 11.6% 1.4%	15 32 13 8 1
21	The campus is a safe environment.						
	Answer Options	Response Percent	Response Count	Response Percent	Response Count	Response Percent	Response Count
	Strongly Agree Agree Disagree Strongly Disagree Do Not Know or Not Applicable To Me	20.0% 47.5% 15.0% 12.5% 5.0%	8 19 6 5 2	29.2% 54.2% 10.4% 4.2% 2.1%	14 26 5 2 1	28.6% 54.3% 11.4% 1.4% 4.3%	20 38 8 1 3
		answered question	40		40		70
22	The campus is easily accessible (facilities are available when needed)	).					
	Answer Options	Response Percent	Response Count	Response Percent	Response Count	Response Percent	Response Count
	Strongly Agree Agree Disagree Strongly Disagree Do Not Know or Not Applicable To Me	15.4% 48.7% 20.5% 2.6% 12.8% answered question	6 19 8 1 5	22.9% 66.7% 4.2% 4.2% 2.1%	11 32 2 2 2 1	27.1% 55.7% 8.6% 1.4% 7.1%	19 39 6 1 5
		,					
23	The Institution assesses the need for information technology training for	or students, faculty	and staff.				
	Answer Options	Response Percent	Response Count	Response Percent	Response Count	Response Percent	Response Count
	Strongly Agree Agree Disagree Strongly Disagree Do Not Know or Not Applicable To Me	7.5% 32.5% 35.0% 10.0% 15.0% answered question	3 13 14 4 6 <b>40</b>	12.5% 68.8% 12.5% 2.1% 4.2%	6 33 6 1 2	27.1% 54.3% 11.4% 0.0% 7.1%	19 38 8 0 5

		20	)11	2	2012		013
24	The Institution ensures that technology decisions are developed from i improvement.	nstitutional needs	and plans for				
	Answer Options	Response Percent	Response Count	Response Percent	Response Count	Response Percent	Response Count
	Strongly Agree Agree Disagree Strongly Disagree Do Not Know or Not Applicable To Me	22.5% 32.5% 25.0% 5.0% 15.0%	9 13 10 2 6	16.7% 56.3% 10.4% 0.0% 16.7%	8 27 5 0 8	20.3% 49.3% 13.0% 0.0% 17.4%	14 34 9 0 12
		answered question	40		48		69
25	The Institution determines that technology needs in program and servi	ces areas are met	effectively.				
	Answer Options	Response Percent	Response Count	Response Percent	Response Count	Response Percent	Response Count
	Strongly Agree Agree Disagree Strongly Disagree Do Not Know or Not Applicable To Me	12.5% 20.0% 40.0% 2.5% 25.0%	5 8 16 1	6.3% 60.4% 18.8% 2.1% 12.5%	3 29 9 1 6	15.7% 45.7% 24.3% 2.9% 11.4%	11 32 17 2 8
		answered question	-		48		70
26	Financial information (such as budget information, quarterly reports, et institution.	tc.) is provided thro	oughout the				
	Answer Options	Response Percent	Response Count	Response Percent	Response Count	Response Percent	Response Count
	Strongly Agree Agree Disagree Strongly Disagree Do Not Know or Not Applicable To Me	17.5% 42.5% 22.5% 15.0% 2.5%	7 17 9 6 1	14.6% 43.8% 22.9% 6.3% 12.5%	7 21 11 3 6	17.1% 35.7% 27.1% 5.7% 14.3%	12 25 19 4 10
		answered question	40		48		70
27	All constituencies have appropriate opportunities to participate in the b	oudget developmer	nt process.				
	Answer Options	Response Percent	Response Count	Response Percent	Response Count	Response Percent	Response Count
	Strongly Agree Agree Disagree Strongly Disagree Do Not Know or Not Applicable To Me	17.5% 35.0% 22.5% 10.0% 15.0%	7 14 9 4 6	6.7% 55.6% 17.8% 4.4% 15.6%	3 25 8 2 7	12.9% 32.9% 22.9% 8.6% 22.9%	9 23 16 6 16
		answered question	40		45		70

Strongly Agree		20	)11	2	012	2	2013
Percent   Perc	Job descriptions accurately reflect position duties, resp	oonsibilities, and authority.					
Agree   38.5%   15	Answer Options		Response Count		Response Count		Response Cou
Disagree   28.2%   11   33.3%   16   20.6%   75%   77%   3   4.2%   2   2.9%   77%   3   4.2%   2   2.9%   77%   3   4.2%   2   2.9%   77%   3   4.2%   2   2.9%   77%   3   4.2%   2   2.9%   77%   3   4.2%   2   2.9%   77%   3   4.2%   2   2.9%   77%   7   2.2%   77%   7   6.3%   3   3.3%   16   17.6%   77.	Strongly Agree	5.1%	2	6.3%	3	10.3%	7
A	gree	38.5%	15	47.9%	23	48.5%	33
Trongly Disagree   20.5%	isagree	28.2%	11	33.3%	16	20.6%	14
Do Not Know or Not Applicable To Me							12
Response	Do Not Know or Not Applicable To Me						2
Response	Do Not Know of Not Applicable To Me			4.2 /0		2.370	۷
Response							
Percent   Perc	The institution upholds written codes of professional et			D		D	
Agree 52.5% 21 64.6% 31 51.5% 51.5% 52.5% 21 64.6% 31 51.5%	Answer Options	•	Response Count		Response Count		Response C
S2.5%   21	Strongly Agree	5.0%	2	10.4%	5	16.2%	11
30.0%   12   12.5%   6   16.2%   16.	0, 0	52 5%	21	64.6%	31	51.5%	35
Strongly Disagree   5.0%   2   0.0%   0   4.4%   11.8%	•				~ .		11
The institution has a sufficient number of faculty, staff, and administrators.    Answer Options   Response Percent   Respons							3
The institution has a sufficient number of faculty, staff, and administrators.   Answer Options							8
Response	DO NOT KNOW			12.5%		11.8%	8
Strongly Agree   2.5%   1   0.0%   0   5.8%	•	Response	Response Count		Response Count		Response C
Agree 20.0% 8 37.5% 18 37.7% 22 4.2% 2 5.8% 20.00			-		-		-
Ar. Sw   19							4
Strongly Disagree	Agree		-		-		26
To Not Know   17.5%   7   6.3%   3   13.0%	Disagree	47.5%	19	43.8%	21	34.8%	24
To Not Know   17.5%   7	Strongly Disagree	12.5%	5	12.5%	6	8.7%	6
Personnel policies are available for review and equitably and consistently administered.    Response   Percent   P		17.5%	7	6.3%	3	13.0%	9
Answer Options         Response Percent         Response Percent <td></td> <td>answered question</td> <td>40</td> <td></td> <td>48</td> <td></td> <td></td>		answered question	40		48		
Answer Options         Response Percent         Response Count         Response Percent	Personnel policies are available for review and equitab	olv and consistently administered.					
Ariswer Options         Percent         Response Count         Response Count         Percent				Resnonse		Response	
Agree       41.0%       16       54.2%       26       40.6%       2         Disagree       28.2%       11       18.8%       9       17.4%       1         Strongly Disagree       5.1%       2       4.2%       2       5.8%         Do Not Know       23.1%       9       16.7%       8       27.5%       1	Answer Options		Response Count		Response Count		Response C
Disagree     28.2%     11     18.8%     9     17.4%     1       Strongly Disagree     5.1%     2     4.2%     2     5.8%       Do Not Know     23.1%     9     16.7%     8     27.5%	Strongly Agree	2.6%	1	6.3%	3	8.7%	6
Disagree     28.2%     11     18.8%     9     17.4%     1       Strongly Disagree     5.1%     2     4.2%     2     5.8%       Do Not Know     23.1%     9     16.7%     8     27.5%     1		41.0%	16	54.2%	26	40.6%	28
Strongly Disagree         5.1%         2         4.2%         2         5.8%           Do Not Know         23.1%         9         16.7%         8         27.5%         1		28.2%	11		9	17.4%	12
Do Not Know 23.1% 9 16.7% 8 27.5% 1					-		4
							19
	DO NOT KNOW		-	10.7 /0	° 48	27.070	13

		20	)11	2	012	2	013
32	The institution advocates integrity in the treatment of administration, fa	culty, staff and stu	dents.				
	Answer Options	Response Percent	Response Count	Response Percent	Response Count	Response Percent	Response Count
	Strongly Agree Agree Disagree Strongly Disagree Do Not Know	12.5% 47.5% 12.5% 17.5% 10.0%	5 19 5 7 4	23.4% 55.3% 8.5% 4.3% 8.5%	11 26 4 2 4	20.3% 50.7% 15.9% 5.8% 7.2%	14 35 11 4 5
		answered question	•	0.570	47	7.270	69
33	The institution provides all personnel with appropriate opportunities for development.	continued profess	sional				
	Answer Options	Response Percent	Response Count	Response Percent	Response Count	Response Percent	Response Count
	Strongly Agree Agree Disagree Strongly Disagree Do Not Know	0.0% 33.3% 35.9% 25.6% 5.1%	0 13 14 10 2	0.0% 45.8% 35.4% 8.3% 10.4%	0 22 17 4 5	18.8% 42.0% 23.2% 7.2% 8.7%	13 29 16 5 6
		answered question		10.170	48	3.7 70	69
Standard 4:							
34	I am familiar with the Shared Governance and Collegial Consultation F	Process Handbook	•				
	Answer Options	Response Percent	Response Count	Response Percent	Response Count	Response Percent	Response Count
	Strongly Agree Agree Disagree Strongly Disagree Do Not Know or Not Applicable To Me	25.0% 47.5% 17.5% 0.0% 10.0%	10 19 7 0 4	22.2% 46.7% 17.8% 0.0% 13.3%	10 21 8 0 6	16.2% 50.0% 16.2% 0.0% 17.6%	11 34 11 0 12
	8	answered question	40		45		68
35	I understand the role of the Consultation Council in Shared Governance	e.					
	Answer Options	Response Percent	Response Count	Response Percent	Response Count	Response Percent	Response Count
	Strongly Agree Agree Disagree Strongly Disagree Do Not Know or Not Applicable To Me	27.5% 50.0% 12.5% 0.0% 10.0% answered question	11 20 5 0 4	22.7% 45.5% 20.5% 0.0% 11.4%	10 20 9 0 5	17.6% 51.5% 11.8% 0.0% 19.1%	12 35 8 0 13
		monorca question	70		77		- 00

		20	)11	2	012	2	013
36	I understand the role of my constituent group in shared governance.						
	Answer Options	Response Percent	Response Count	Response Percent	Response Count	Response Percent	Response Count
	Strongly Agree Agree Disagree Strongly Disagree Do Not Know or Not Applicable To Me	25.0% 50.0% 10.0% 2.5% 12.5%	10 20 4 1 5	20.0% 46.7% 24.4% 0.0% 8.9%	9 21 11 0 4	23.9% 43.3% 11.9% 0.0% 20.9%	16 29 8 0 14
		answered question	40		45		67
37	I have a voice in the decision-making process through shared governa	ance.					
	Answer Options	Response Percent	Response Count	Response Percent	Response Count	Response Percent	Response Count
	Strongly Agree Agree Disagree Strongly Disagree Do Not Know or Not Applicable To Me	23.1% 30.8% 25.6% 10.3% 10.3%	9 12 10 4 4	18.2% 47.7% 15.9% 0.0% 18.2%	8 21 7 0 8	16.4% 40.3% 20.9% 1.5% 20.9%	11 27 14 1 14
		answered question	39		44		67
38	The faculty, administration, and staff work together to improve the inst	itution in a professi	ional manner.				
	Answer Options	Response Percent	Response Count	Response Percent	Response Count	Response Percent	Response Count
	Strongly Agree Agree Disagree Strongly Disagree Do Not Know or Not Applicable To Me	17.9% 43.6% 28.2% 7.7% 2.6%	7 17 11 3 1	15.6% 57.8% 20.0% 2.2% 4.4%	7 26 9 1 2	13.4% 58.2% 16.4% 6.0% 6.0%	9 39 11 4 4
		answered question	39		45		67
	Dellaise and present uses are already defined and fallowed						
39	Policies and procedures are clearly defined and followed.	_		_		_	
	Answer Options	Response Percent	Response Count	Response Percent	Response Count	Response Percent	Response Count
	Strongly Agree Agree Disagree Strongly Disagree Do Not Know or Not Applicable To Me	10.0% 32.5% 37.5% 12.5% 7.5%	4 13 15 5 3	9.1% 61.4% 27.3% 0.0% 2.3%	4 27 12 0 1	14.7% 39.7% 25.0% 5.9% 14.7%	10 27 17 4 10
		answered question	40		44		68

	20	)11	2	012	2	013
Communication is open, honest, and encouraged at all levels.						
Answer Options	Response Percent	Response Count	Response Percent	Response Count	Response Percent	Response Count
Strongly Agree	7.5%	3	13.3%	6	13.4%	9
Agree	37.5%	15	55.6%	25	40.3%	27
Disagree	30.0%	12	26.7%	12	25.4%	17
Strongly Disagree	17.5%	7	2.2%	1	7.5%	5
Do Not Know or Not Applicable To Me	7.5%	3	2.2%	1	13.4%	9
8	answered question	40		45		67

The college values effective leadership throughout the institution.

Answer Options	Response Percent	Response Count	Response Percent	Response Count	Response Percent	Response Count
Strongly Agree	12.8%	5	17.8%	8	14.9%	10
Agree	33.3%	13	66.7%	30	61.2%	41
Disagree	33.3%	13	11.1%	5	9.0%	6
Strongly Disagree	10.3%	4	2.2%	1	6.0%	4
Do Not Know or Not Applicable To Me	10.3%	4	2.2%	1	9.0%	6
	answered question	7 39		45		67

The college communicates results of the evaluation of the shared governance structure and processes to faculty and staff.

Answer Options	Response Percent	Response Count	Response Percent	Response Count	Response Percent	Response Count
Strongly Agree	12.5%	5	11.1%	5	14.7%	10
Agree	47.5%	19	53.3%	24	55.9%	38
Disagree	17.5%	7	13.3%	6	10.3%	7
Strongly Disagree	5.0%	2	0.0%	0	2.9%	2
Do Not Know or Not Applicable To Me	17.5%	7	22.2%	10	16.2%	11
	answered question	7 40		45		68

The President facilitates the setting of values, goals, and priorities to improve the college's educational programs

programor						
Answer Options	Response Percent	Response Count	Response Percent	Response Count	Response Percent	Response Count
Strongly Agree	12.5%	5	7.3%	3	16.2%	11
Agree	57.5%	23	48.8%	20	45.6%	31
Disagree	22.5%	9	19.5%	8	14.7%	10
Strongly Disagree	0.0%	0	0.0%	0	5.9%	4
Do Not Know or Not Applicable To Me	7.5%	3	24.4%	10	17.6%	12
	answered question	n 40		41		68

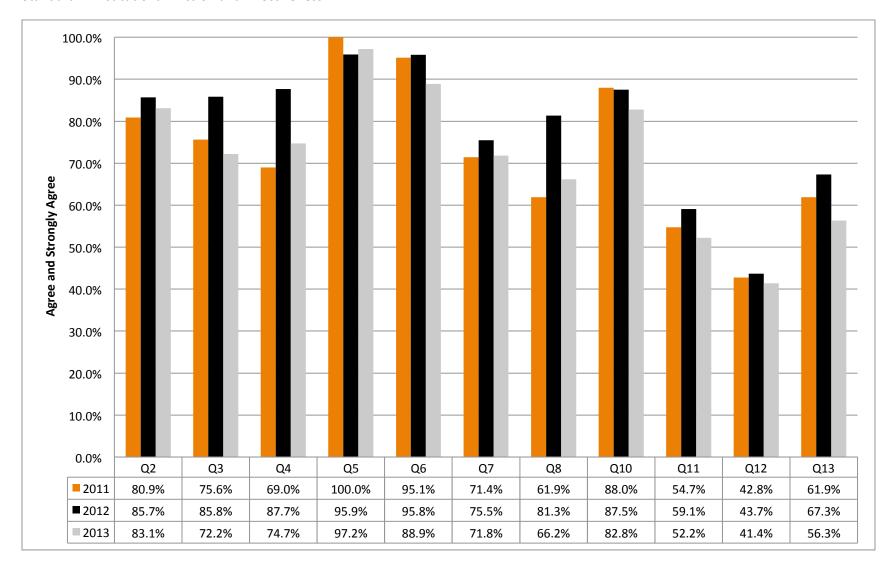
		20	)11	2	012	2	013
44	The President communicates effectively to the community, administrate	tion, staff, and stud	ents.				
	Answer Options	Response Percent	Response Count	Response Percent	Response Count	Response Percent	Response Count
	Strongly Agree Agree Disagree Strongly Disagree Do Not Know or Not Applicable To Me	5.4% 51.4% 27.0% 5.4% 10.8% answered question	2 19 10 2 4	4.8% 45.2% 31.0% 0.0% 19.0%	2 19 13 0 8	26.5% 52.9% 10.3% 4.4% 5.9%	18 36 7 3 4
45	The President plans, evaluates and supervises the administrative structure purpose, size and complexity of the institution.	cture of the college	to reflect the				
	Answer Options	Response Percent	Response Count	Response Percent	Response Count	Response Percent	Response Count
	Strongly Agree Agree Disagree Strongly Disagree Do Not Know or Not Applicable To Me	7.7% 43.6% 20.5% 10.3% 17.9%	3 17 8 4 7	4.4% 44.4% 22.2% 2.2% 26.7%	2 20 10 1 1	10.3% 44.1% 13.2% 8.8% 23.5%	7 30 9 6 16
		answered question	39		45		68
46	The Governing Board effectively represents the public interest.						
	Answer Options	Response Percent	Response Count	Response Percent	Response Count	Response Percent	Response Count
	Strongly Agree Agree Disagree Strongly Disagree Do Not Know or Not Applicable To Me	10.0% 37.5% 22.5% 7.5% 22.5%	4 15 9 3 9	6.8% 47.7% 15.9% 6.8% 22.7%	3 21 7 3 10	4.4% 42.6% 17.6% 11.8% 23.5%	3 29 12 8 16
		answered question	40		44		68
47	The Governing Board adheres to its written code of ethics.						
	Answer Options	Response Percent	Response Count	Response Percent	Response Count	Response Percent	Response Count
	Strongly Agree Agree Disagree Strongly Disagree Do Not Know or Not Applicable To Me	5.1% 41.0% 10.3% 2.6% 41.0%	2 16 4 1 16	7.0% 46.5% 14.0% 4.7% 27.9%	3 20 6 2 12	10.4% 41.8% 9.0% 9.0% 29.9%	7 28 6 6 20
		answered question	39				6/

49

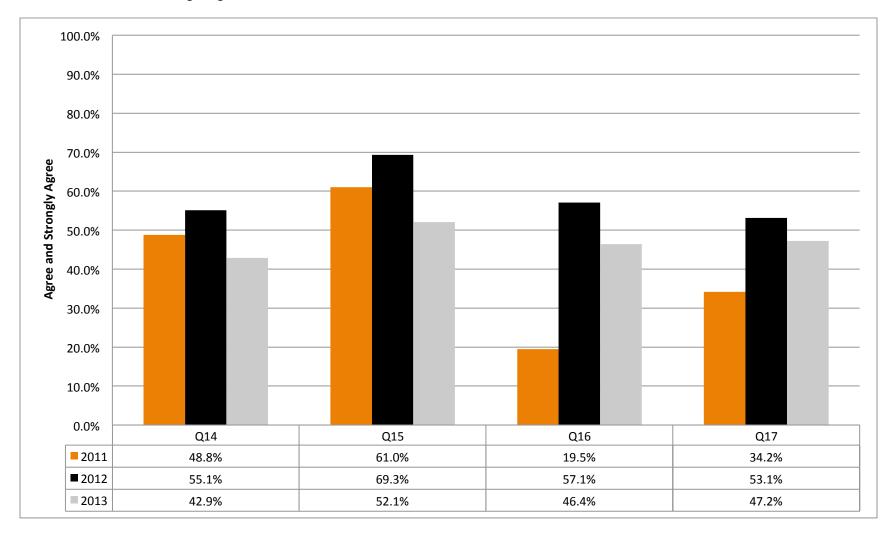
		20	)11	2	012	2	013
48	The Governing Board remains focused on policy matters and not direct	t intervention (mic	ro-management).				
	Answer Options	Response Percent	Response Count	Response Percent	Response Count	Response Percent	Response Count
	Strongly Agree	7.5%	3	9.1%	4	7.7%	5
	Agree	42.5%	17	45.5%	20	44.6%	29
	Disagree	22.5%	9	18.2%	8	10.8%	7
	Strongly Disagree	5.0%	2	4.5%	2	9.2%	6
	Do Not Know or Not Applicable To Me	22.5%	9	22.7%	10	27.7%	18
	ž.	answered question	40		44		65

### The Governing Board's actions reflect accreditation standards and expectations for institutional improvement. Response Response Response Response Count **Response Count Answer Options** Response Count Percent Percent Percent 6 34 Strongly Agree 8.8% 7.5% 3 7.0% 3 20 55.0% 46.5% 22 50.0% Agree Disagree 7.5% 9.3% 7.4% 5 3 4 6 17 Strongly Disagree 2.5% 1 4.7% 2 8.8% 27.5% Do Not Know or Not Applicable To Me 14 11 32.6% 25.0% answered question 40 43 68

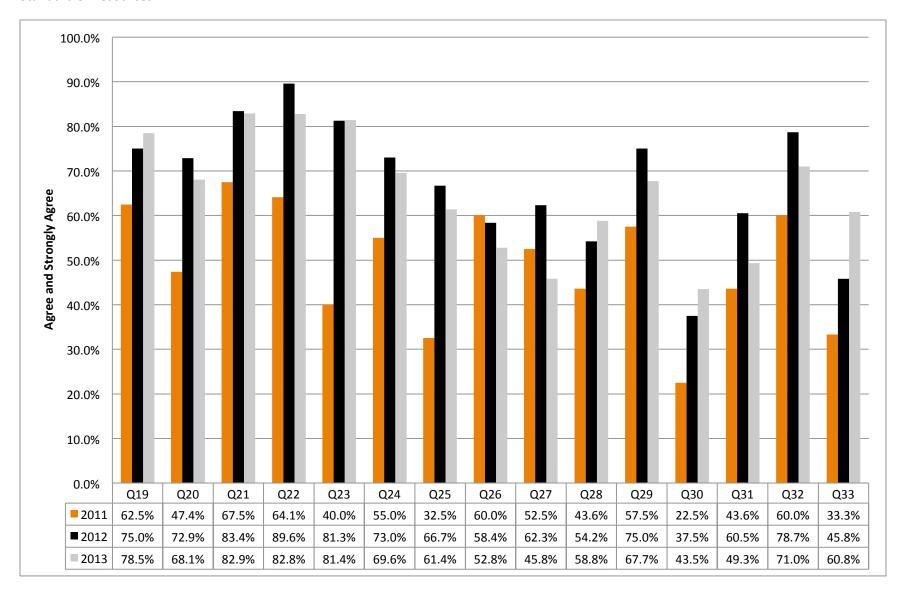
Standard 1: Institutional Mission and Effectiveness



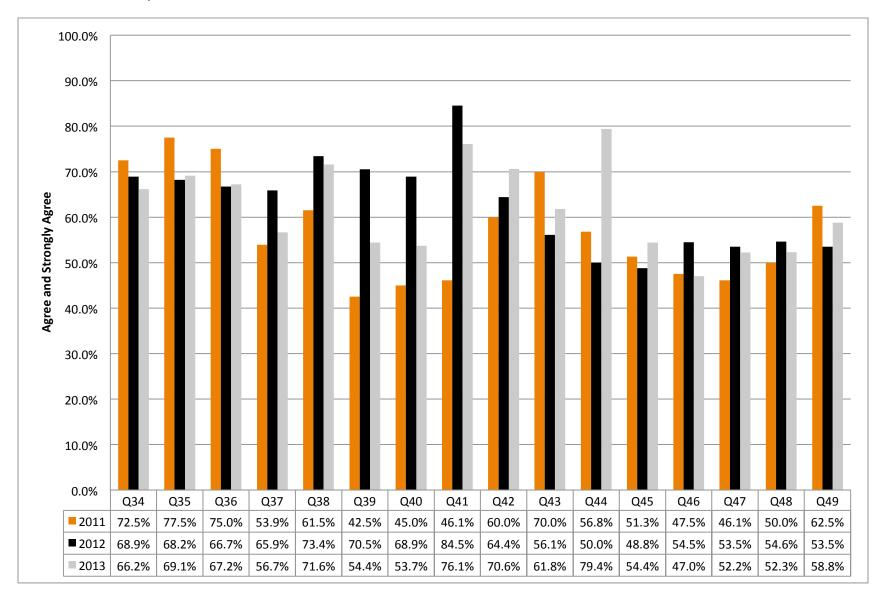
Standard 2: Student Learning Programs and Services



Standard 3: Resources



Standard 4: Leadership and Governance



# Spring 2012 Comments:

Open-ended comments: Campus personnel submitted a total of 19 comments when asked (unaided) concerning ways to improve the following:

Communication	4
Planning Process	10
Comprehensive Institutional Master Plan	5
Total	19

With regard to communication, respondents suggest informal collegial discussions (n=1) and being directed to accomplish plans (n=1). Two comments were not applicable to the question.

Suggestions for improving the Planning Process included logistics (n=5, e.g. regularly scheduled meetings, more timely release of the staffing plan, video recording the meetings for later viewing and alternate methods for communicating decisions beyond meeting minutes), more grass roots participation in plan formulation (n=2), and stay focused on smaller range of goals (n=1). Two comments were not applicable to the question.

Suggestions for improving the Comprehensive Institutional Master Plan included broader opportunities for staff and faculty input (n=3), more transparency in decision- making (n=1) and one comment were not applicable to the question.

# Spring 2013 Comments:

Open-ended comments: Campus personnel submitted a total of 15 comments when asked (unaided) concerning ways to improve the following:

Communication		6
Planning Process		9
	Total	15

With regard to communication, respondents suggested more communication (n=2), more open communication between committees (n=1), constituent groups need to provide better feedback (n=1), updated information during convocations or division chair meetings (n=1), and provide venue (open forum) whereby staff has the opportunity to hold discussions, express concerns and ask questions regarding anything that is college related or affects the college (n=1).

Suggestions for improving the Planning Process included rotation of the members on committees (n=2), over the last 5 years the focus has been on process and procedures, Now we need to improve results and effectiveness (n=1), need continuity in administration (n=1), training for new administrators in the process (n=1), include adjunct faculty in the planning process (n=2) and practice accountability (n=2). Eight comments were not applicable to the question.

An additional thirteen comments were not specifically applicable to the questions in the self-evaluation survey.